Product Information - SW / CT

Sanitary RTDs and Temperature Transmitters

Introduction

Anderson-Negele's electronic temperature sensors combine our industry proven, all stainless steel construction with modular components. Interchangeable RTD elements, wiring heads, transmitter modules and digital displays can be individually selected. Components can be factory or field assembled in the optimum configuration for any application. To further facilitate adaptability, our RTD's are offered with the widest selection of sanitary clamp and thermowell fittings; and with sealed cable, quick disconnect, or wiring heads options.

Our temperature transmitters are available in analog and HART "SMART" versions. These modules can be factory or field installed in any wiring head or panel mounted remotely from the RTD element allowing for greater flexibility. New Dual Output options provide two signals in virtually any combinations. Ordering information, technical specifications and dimensional drawings are included herein, or for more information please visit our Web Site at www.anderson-negele.com, or contact your local Authorized Anderson-Negele Distributor.

Features

- Modular components provide maximum configuration flexibility
- Unique element-to-housing design eliminates exposed threads, lowers profile
- All stainless steel construction with O-ring seals for maximum corrosion and moisture protection
- · NIST traceable with certifications
- Custom lengths (up to 6") available at no extra charge
- · Dual Output Options
- · Quick Disconnect Options





LIFE SCIENCES

Sanitary RTD's

Anderson-Negele SW-Series RTD sensors are 100 ohm, 3-wire, DIN standard elements designed for direct immersion in sanitary applications or in any of a wide variety of thermowells. Sensors are available in single or dual element configurations. Single element styles may be specified with factory sealed, shielded cables up to 200 feet in length, in our unique modular design, or with our new water-tight quick disconnect. The modular elements can be mated with a standard wiring head for analog or "SMART" transmitter applications, with or without an integral display. Also available is a mini wiring head for stand-alone RTD applications, optionally available with a new mini (4-20mA) transmitter module. All dual element sensors are supplied in the modular configuration, now available with dual output wiring heads as well.

All sensors feature completely sealed internals for maximum moisture and vibration resistance. They provide the fastest possible response characteristics due to our unique method of internal element attachment which eliminates all air and non-metallic materials between the element and the process material being monitored.

These sensors are constructed entirely of 316L grade stainless steel and all product contact surfaces are electropolished to an R_a max. of 8 micro-inches (0.2 microns), except well fitting. All elements are provided with a permanently engraved stainless steel tag and a certificate of calibration and conformance.

- · All stainless steel with no exposed threads
- · Compact, low in profile
- · Field serviceable replaceable elements
- · Multiple wiring options

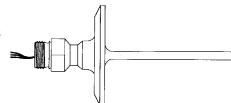
Specifications

RTD ELEMENTS		Span:	400°F (221°C) maximum
General:	100 ohm, 3-wire sensors* which conform	Low End:	-50°F (-45°C) minimum
	to DIN standards. Single element standard;	High End:	350°F (180°C) maximum
	dual element optional	Material:	316 °L" Stainless Steel wettable parts
Coefficient:	.00385 ohms/ohm/Deg. C	Surface Finish:	8 micro-inch Ra electropolished
Accuracy:	Conforms to ASTM E1137-B and IEC-751B;		32 micro-inch Ra (thermowell fittings)
	0.10% (0.26°C) at ice point	Fitting Styles:	All standard sanitary clamp styles, including
	0.18% (0.66°C) at 100°C		fractional clamps and mini thermowell
	0.21% (1.0°C) at 180°C		styles;
Probe Diameters:	1/4" standard for sanitary clamp styles		Refer to ordering matrix for details
	(1"-4") single or dual element.	Standards:	Designed and manufactured to sound
	5/32" standard for direct mount, clamp		engineering practices in accordance with
	styles (1/2" - 3/4") clamp and "mini wells"		Article 3.3 of the PED 97/23/EC.
	single element only for mini styles		CSA B51-03
	Other diameters available for thermowell		CRN# CSA0F9754.5C
	installation	Warranty:	1 year
Response:	2.5 to 3 seconds for 63% step change	* RTD's with quick d	lisconnect are configured for 4-wire connection to

Wiring Heads General: The wiring heads are designed to accept any Penetrations: (2) at 1/2" - 14 NPT female; (1) centered in type of RTD element, but offers the cleanest bottom plate; (1) in side beneath cap rim. package when coupled with Anderson "no **Cable Connections:** Standard NEMA 4X "Hubbell" style cable exposed thread" RTD's, which provide an "grip", or Optional Quick Disconnect with O-ring seal against the housing. **Field Wireable Connector** Material: **304 Stainless Steel** Ratings: NEMA 4X; IP66 Surface Finish: 32 micro-inch Ra max. Warranty: 1 year Dimensions: Standard: 3.15" O.D. X 2.75" L Mini head: 2.0" O.D. X 2.3" L Dual head: 3.15" O.D X 4.27" L

minimize output errors from connection resistance.





3

Temperature Transmitters

Temperature transmitters are available in three (3) styles to provide maximum application flexibility. Analog (4-20mA) modules are available in a standard size for mounting in our standard wiring head, or for remote mounting in a control panel. A new "mini" transmitter comes pre-mounted in our "mini" head, providing the world's smallest, all stainless steel transmitter/sensor assembly. "SMART" HART modules are also available for use with our standard wiring head. Any standard head with a transmitter module is also available with a loop-powered display as an option, providing local indication in degrees (F or C), milliamps, or percent output. The standard wiring head can be oriented vertically or horizontally to simplify wiring and optimize viewing angle. Any of the above may be specified in single (standard) or dual (any combination) outputs.

The result is a competitively priced transmitter which is:

- · Modular field replaceable/upgradeable components.
- · All stainless steel with no exposed threads
- · Compact, low in profile

All prewired element/transmitter assemblies are factory calibrated and shipped with NIST traceable certifications.

Specifications

ANALOG TRANSMITTER MODULE (STANDARD OR "MINI")

Input:	3-wire, 100 ohm, DIN standard curve	Isolation:	Non-isolated
	(.00385 ohms/ohm/°C)	Burn-Out:	Upscale (factory standard)
Output:	2-wire, 4-20 mA analog		Downscale (consult factory)
Power Supply:	12 to 40 Volts d.c. loop power required	Zero Adjustment:	"Pot" adjustable to ±15°C (±25°F) typical
Power Supply Effect:	Less than 0.0125% of full scale output/volt	Span Adjustment:	"Pot" adjustable over a 15°C (25°F) range
Accuracy:	0.1% of calibrated span, linearized		minimum
Min/Max. Span:	50°C or F / 180°C, 300°F	AGENCY APPROVALS	
Min/Max. Low End:	0°C or F / 100°C or F	Hazardous Locations:	(Mini Only) Meets UL requirements for Class
Min/Max. High End:	50°C or F / 180°C, 350°F		1, Div. 1&2; Groups A-D for intrinsically
Wiring Connections:	Screw terminals with #3 screws.		safe apparatus when installed with barrier
	(removable screw terminal connectors for		as required in control drawing provided in
	Mini)		manual.

SMART (HART) Transmitter Module

Input:	3-wire, 100 ohm, DIN standard curve (.00385 ohms/ohm/°C)	AGENCY APPROVALS Electromagnetic Comp	patibility (EMC):
Output:	4-20 mA, linear with temperature; Digital output signal superimposed on 4-20mA signal; "HART" compliant		CE Compliant (for optional LCD only, display accuracy de-rated up to 2% in 150 - 180 MHz and 230 - 350MHz, 10V/M RF Field).
Isolation:	Input/Output isolated to 500V rms (707V p-p)	Hazardous Locations:	Meets UL requirements for Class 1, Div. 1&2; Groups A-D for intrinsically safe apparatus
Accuracy:	± 0.1% of upper range limit (URL); includes non-linearity, and hysteresis		when installed with barrier as required in control drawing provided
Stability:	0.1°C per 6 months	Ambient Limits:	-18 to 50°C
Min/Max. Span:	6:1 turndown (38°C) / 230°C	Ambient Effects:	±0.13°C per 28°C temperature change
Maximum Range:	-50 to 180°C	Storage Temperature:	-40 to 65°C
Power Required:	14-40 VDC external loop power	Humidity:	0-100% RH
	(unregulated)	Vibration Effects:	Withstands 2g at 10-60 Hz
Power Supply Effect:	Less than 0.005% of span per Volt	Failure Mode:	Field selectable, High or Low
Max. Loop Resistance:	(Supply Voltage - 14) X 40 = Ohms	Warranty:	Two Years

Loop Powered Display Module

Loop Powered Display Module		Digits:	3-1/2 digits
General:	The display module provides a local display	Digit Size:	.5" High
	of temperature (°F or °C) or output value	Type:	LCD
	(milliamps or percent). It mounts in the cap	Mounting:	Integral to cap; field replaceable/
	of our standard wiring head and is powered		upgradeable
	by the loop power supply. It is designed to	Units of Display:	4-20mA; 0-100%; Degrees C; Degrees F
	be easily added to any unit in the field or		(0-199.9°F max) factory set, or 0-300 F
	can be specified initially with any unit or	Accuracy:	±0.2% of scale
	transmitter.	Loop Resistance:	Adds less than 250 ohms

LIFE SCIENCES

Order Information

Pharmaceutical RTD's SW | 0 WIRING STYLE Sealed Cable w/Strain Relief 1 2 Sealed Cable w/male 1/2" NPT & Strain Relief 6" leads for use with wiring head 5 (see CT matrix) 7 Quick Disconnect (see Quick Disconnect Connection/Cable) **ELEMENT TYPE** 100 ohm Single (DIN stnd.) 100 ohm Dual (DIN stnd.) 1 2 (available w/wiring style #5 only) FITTING PROBE LENGTH/(STANDARD DIAMETER)² (.156"; Single Element Only) (.156" Single; .250" Dual) (.156" Single; .250" Dual) (.250" Single or Dual) (.250" Single or Dual) 001-011 1/2" Tri-Clamp® 1,5 1-1/8" 002-013 3/4" Tri-Clamp[®] 002-037 3/4" Tri-Clamp[®] 004-037 1-1/2" Tri-Clamp[®] 1-1/4" 2-3/4" 2-3/4" (.250° Single or Dual) 3-1/2" 3-1/2" 005-049 2" Tri-Clamp® 006-049 2-1/2" Tri-Clamp[®] 007-053 3" Tri-Clamp[®] 3-3/4" 4-1/2" 008-065 4" Tri-Clamp[®] 010-031 1-1/2" APC "K" ³ 011-730 2" APC "K" ³ 2-3/8" 2-25/32" 2-3/8" 016-031 1-1/2" Cherry-Burrell "I" 016-031 1-1/2" Cherry-Burrell "|" 017-730 2" Cherry-Burrell "|" 027-044 1-1/2" GFH "H" Line (male) 028-056 2" GFH "H" Line (male) 032-033 1-1/2" Cherry "Q"³ 033-049 2" Cherry "Q"³ 062-139 Pojectile Well (41247)⁴ 064-187 Projectile Well (41279)^{3,4} 083-137 Bi-Metal Well - 1/2" NPT ⁴ 084-039 Bi-metal Well - 1/2" NPT ⁴ 088-000 Anderson Flush Mt (short) 2-25/32" 3-3/16" 3-15/16" 2-1/2" 3-1/2" 9-1/8" Tapered to Fit Well) 12-1/8" (Tapered to Fit Well) (.250" Single or Dual) (.250" Single or Dual) 9" *6*" *9*″ (.250" Single or Dual) 088-000 Anderson Flush Mt. (short) 089-000 Anderson Flush Mt. (long) 098-000 Taylor Flush Mount ^{3,5} 100-049 Industrial well(41070) 5 3-1/2" 101-091 Industrial well(41074) ⁵ 174-089 Spring Loaded 1/4" Dia.-1/2" NPT ⁴ 174-137 Spring Loaded 1/4" Dia.-1/2" NPT ⁴ 6-1/8" 6 9" 0 FIXED CHARACTER -CABLE TYPE -0 No Cable Required (Std. w/wiring style #5, available for wiring style #7) Multiple conductor PVC (Std. w/wiring style #1 or #2, available for wiring style #7) 3 conductor (red, red, white), White Teflon® Jacket (FEP) 1 3 (available with wiring style #1 or #2 only) CONNECTION/CABLE No Cable (wiring style #5 above) 00 5' (Standard with wiring style #2) 25' (Standard with wiring style #1) 01 **OUICK DISCONNECT OPTIONS** 05 Quick Disconnect Receptacle(QDR) w/no cable QDR & Field Wireable Connector(FWC) w/ no cable ÃO 10 50' A1 75' 15 QDR w/25 ft 5-Conductor Molded Cordset Α2 100' 20 ODR w/50 ft 5-Conductor Molded Cordset Α3 21 125 QDR w/100 ft 5-Conductor Molded Cordset Α5 22 150' 23 175 24 200

¹ Recommended for "short outlet "T" applications.

- ² Custom lengths (up to 6") available at no extra charge, but are non-cancellable/non-returnable for credit.
- ³ Sensors with these fittings are non-cancellable/non-returnable for credit.
- ⁴ Meets 3-A when used with a 3-A compliant well
- 5 Not 3-A compliant

ACCESSORIES

Anderson Weld-In Shells for Flush Mount Fittings 71060A0003 Insulated Vessel (089 fitting) - Standard Flange - 316L

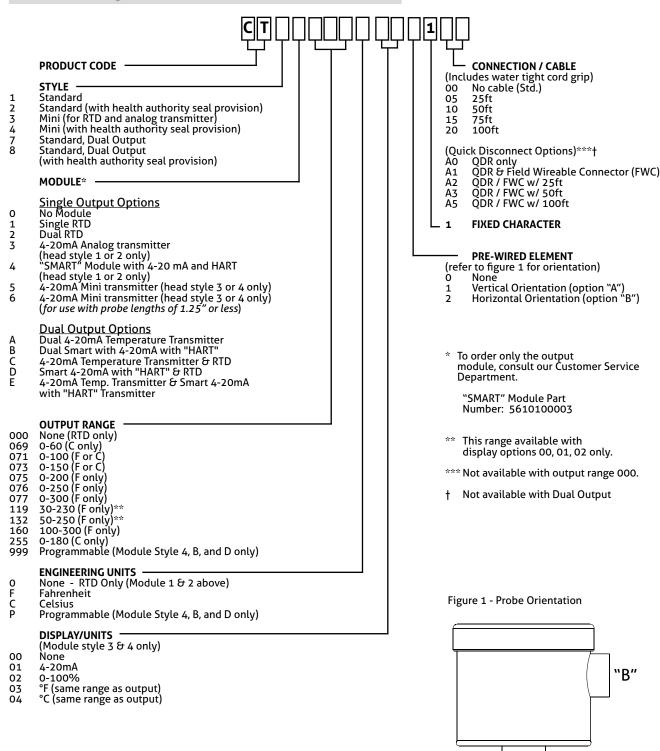
71060A0004 Uninsulated Vessel (088 fitting) - Standard Flange - 316L



5

Order Information

Modular Wiring Heads for RTD's and Transmitters



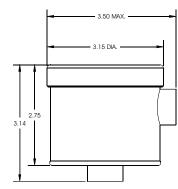
``Α″

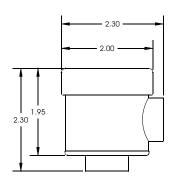


LIFE SCIENCES

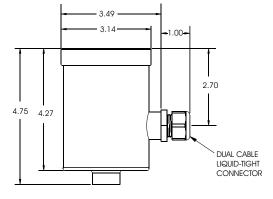
Dimensional Drawings

Modular Wiring Heads





"MINI" WIRING HEAD



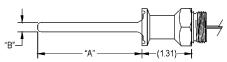
DUAL OUTPUT WIRING HEAD

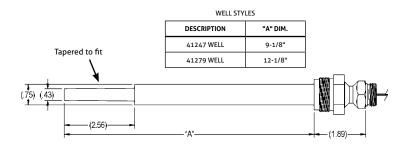
STANDARD WIRING HEAD

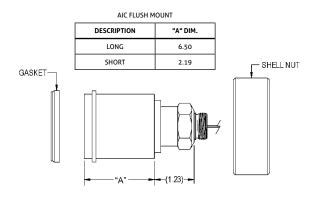
RTD Fitting Styles and Sizes 1/2" & 3/4" TRI-CLAMP® STYLES DESCRIPTION "A" DIM. "B" DIM. 1/2" TRI-CLAMP® 1-1/8" 5/32" DI/

1/2" TRI-CLAMP®	1-1/8"	5/32" DIA.
3/4" TRI-CLAMP®	2-3/4"	5/32" DIA.
3/4" TRI-CLAMP®	2-3/4"	1/4" DIA.*
3/4" TRI-CLAMP®	1-1/4"	5/32" DIA.
3/4" TRI-CLAMP®	1-1/4"	1/4" DIA.*

* Dual element

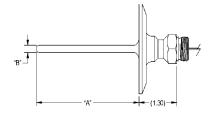


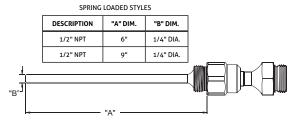




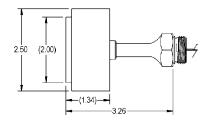
Special "A" dimension available upon request.

1-1/2" - 4" TRI-CLAMP® STYLE			
DESCRIPTION	"A" DIM.	"B" DIM.	
1-1/2" TRI-CLAMP®	2-3/4"	1/4" DIA.	
2" TRI-CLAMP®	3-1/2"	1/4" DIA.	
2-1/2" TRI-CLAMP®	3-1/2"	1/4" DIA.	
3" TRI-CLAMP®	3-3/4"	1/4" DIA.	
4" TRI-CLAMP®	4-1/2"	1/4" DIA.	





TAYLOR FLUSH MOUNT



Specifications

Specifications

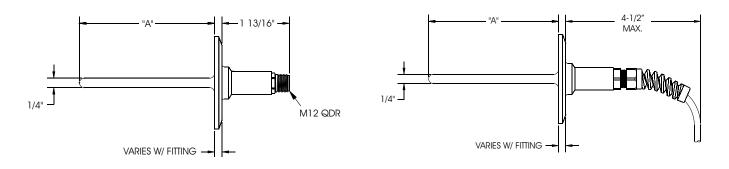
LIFE SCIENCES

Dimensional Drawings

RTD Styles

QDR RTD

Sealed Cable RTD



Ordering Examples

- 1. Pharmaceutical Series RTD, single element, 50' sealed cable with strain relief, 1.5" Tri-Clamp® fitting. Model #: SW110040370110
- 2. Pharmaceutical Series RTD, dual element, with wiring head, 2" Tri-Clamp® fitting. Model #'s: SW520050490000 (RTD) CT320000001100 (wiring head)
- Analog (4-20mA) temperature transmitter, 0-150°C range, 0-100% display, with pre-wired RTD, Pharmaceutical Series with thermowell fitting for 6" insertion, 1/4" diameter, 1/2" NPT. Horizontal mount wiring head. Model #'s: SW510840890000 (RTD) CT13073C022100 (wiring head with transmitter)
- Smart (4-20mA with HART) temperature transmitter, field programmable range, no display, with pre-wired RTD, Pharmaceutical Series with 1.5" Tri-Clamp[®] fitting. Vertical mount wiring head with 25' pre-wired cable. Model #'s: SW510040370000 (RTD)
 - CT14999P001105 (wiring head with transmitter)





8

05001P/2.0/2015-03-20/GR/NA